CONTACT ORDERING CODE

GX15

3" Cylinder **Standard White**





SURFACE MOUNT













FEATURES

- 3" round cylinder
- 1500 lm - 90+ CRI
- Track, canopy, surface or pendant mount
- Black or white matte finish

MOUNTING

- ECO track / HALO® Power Trac Track, Juno® track, and Lightolier®
- Monopoint with field cuttable stem
- Surface mount or field adjustable flexible cord pendant mounting option
- ECOH pendant or JUNOH pendant mounting option

ELECTRICAL/CONTROLS

- 120Vac, 50-60Hz input, 17W
- Phase dimmable
- Leading and trailing edge (Triac/ELV) dimming to 5%
- 350° rotation, 90° tilt

LISTING

- ETLus Listed to UL1574 (track suitable for dry locations only)
- cETL Listed to CSA C22.2 #9.0

LED INFO

- LED: Luminus CXM-9
- SDCM: 3-step MacAdam Ellipse
- Lumen Maintenance: $L_{70} > 55,000 \text{ hrs}$

ORDERING CODE LM-79		
SERIES	GX15	
DELIVERED LUMENS	15LM Calculated Delive	1513 LM red Lumens = [Delivered Lumen Value] x [CCT Multiplier]
CCT &	27K 30K 35K 40K	2700K (0.98) 3000K (1.00) 3500K (1.02) 4000K (1.03)
CRI	90	90 CRI
OPTICS	20D 35D 50D	20 degrees (0.95) 35 degrees (0.98) 50 degrees (1.00)
VOLTAGE	120	120V
DIMMING	ELV	leading and trailing edge (Triac/ELV) dimming to 5%
MOUNTING OPTION	P S MP ECOJ ECOH LGTR ECOHP ECOJP	pendant, 120" flexible cord surface mount monopoint canopy ECOJ/JUNO - single circuit ECOH/HALO - single Circuit Lightolier - single circuit ECO/HALO pendant - single circuit, 120" flexible cord ECOJ/JUNO pendant - single circuit, 120" flexible cord
FINISH	BK WH	black white
ACCESSORIES	See the last page for details.	

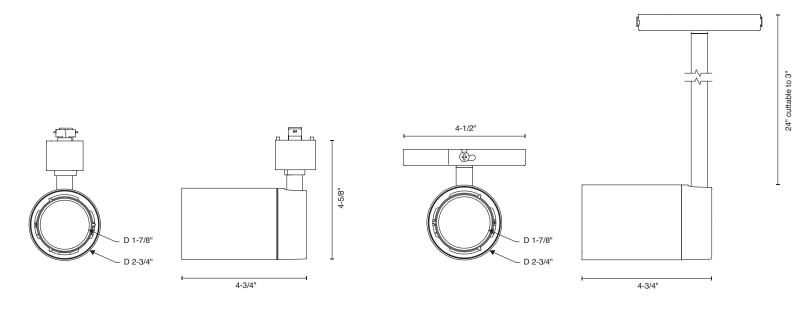
ORDERING CODE

Follow the steps to specify your fixture, example: GX - 15 - 15LM - 30K - 90 - 35D - 120 - ELV - ECOH - BK

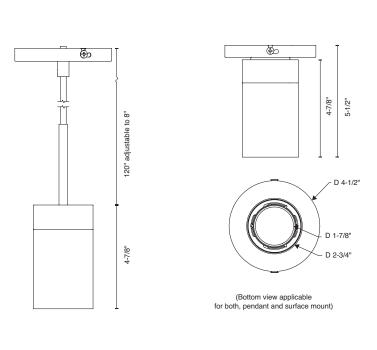
GX15

MOUNTING OPTIONS

BRUCK

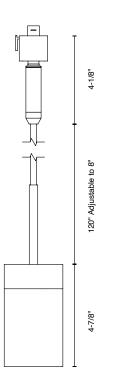


ECO/HALO® / JUNO® / LIGHTOLIER® MOUNT



PENDANT MOUNT

MONOPOINT MOUNT



ECOH / ECOJ PENDANT

SURFACE

MOUNT



ACCESSORIES

Follow the steps to specify your fixture, example: GX - 15 - 15LM - 30K - 90 - 35D - 120 - ELV - ECOH - BK - SNOOTBK

Accessories

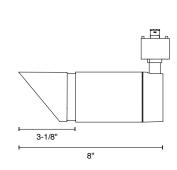
GX-15-SNOOTBK snoot, black **GX-15-SNOOTWH** snoot, white

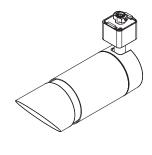
GX-15-HCLBK honeycomb louver, black honeycomb louver, white barn doors, black barn doors, white GX-15-SHNTWH shroud snoot, white

NOTE: Omit GX-15 from code when requesting accessory with fixture

SHROUD SNOOT

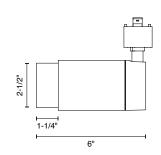


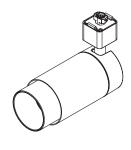




SNOOT



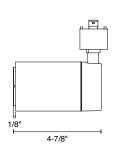


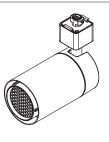


HONEYCOMB LOUVER









BARN DOORS





